

Please read instructions entirely before installing this product.

Parts Included	Qty	Parts Included	Qty
Header	1	Bracket	2
Knob	2		

<u>Step 1</u>: Lay your top on a clean surface and install the header onto it per top instructions. (Fig A, B)



(Fig A)

(Fig B)


<u>Step 2</u>: Lay the header on top of the vehicles windshield frame, with top laid back over vehicle. The brackets on the windshield header go above the OEM footman loops on the top inside of the windshield frame (Fig C,D)

<u>Step 3:</u> Place the included bracket onto the knob (Fig E), then thread knob into windshield header slightly. Note: The knob goes through the OE footman loop. (Fig F) Do not fully tighten.




WWW.SMITTYBILT.COM

Installation Instructions Windshield Header 07-18 Jeep Wrangler JK 2 & 4 Door Part # 90106



(Fig C)

(Fig D




<u>Step 4:</u> Make sure header is even/centered then begin to tighten knobs. Secure them in steps, going from one side to the other until both are completely secured. Make sure the knob bracket is "seated" evenly on the footman loop. (Fig G, H)



WWW.SMITTYBILT.COM

Installation Instructions Windshield Header 07-18 Jeep Wrangler JK 2 & 4 Door Part # 90106



Limited Warranties

Smittybilt's products are covered under the following limited warranties only. Note that the duration of the limited warranty differs according to the material and finish of the product purchased. Subject to the duration and conditions of the limited warranty stated below, Smittybilt warrants to the original retail purchaser that its products are free from defects in material and workmanship. All other warranties and representations express or implied, are hereby disclaimed, including fitness for merchantability and buyer's intended use or purpose. All parts are sold "AS IS" except for the limited warranties granted herein. Buyer assumes all risks as to the selection, suitability and performance of all goods and products selected. This limited warranty does not cover damage or impairment in any part due to misuse, improper installation, accident or contact with on-road or off-road hazards, product modification, improper or inadequate cleaning and/or maintenance. Smittybilt is not responsible for items damaged during shipping. This warranty is not transferable from the original buyer. For the original Buyer to be eligible for the limited warranty coverage, the Buyer must provide proof of purchase. Customer's remedy hereunder shall be limited only to repair or replacement (at Smittybilt's option) of any defective part(s) returned to Smittybilt at customer's expense. The determination of whether or not a returned part is defective or subject to coverage under the limited warranties stated herein shall be made at Smittybilt's sole discretion.

To assure product quality, Smittybilt reserves the right to change product design, material, specification and finishes without prior notice to customers. This limited warranty gives you specific legal rights and you may also have other rights, which may vary from state to state. Some states do not allow limitations on how long an implied warranty lasts, so the above limitations may not apply as to you. Also, some states do not allow the exclusion or limitation of incidental or consequential damages, so the above limitations or exclusions may not apply to you. Smittybilt reserves the right to discontinue product lines and substitute products, or provide other remedies than those listed in this limited warranty for those discontinued products.